WELCOME TO YOUR NEW IT WORKS! PAY PORTAL





ABOUT IT WORKS! PAY PORTAL

OVERVIEW

It Works! Pay Portal (www.myitworkspay.com) is a global commission payout service from It Works!

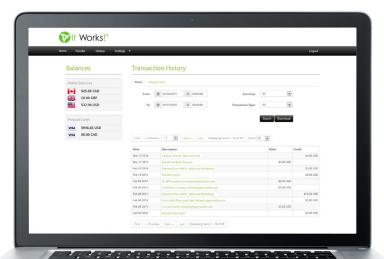
The It Works! Pay Portal interface has been created to enhance your overall experience when receiving bonuses and commission payments from It Works! The It Works! Pay Portal provides self-service capabilities so you can easily manage and automate your commission payment transfers to your bank account and prepaid card.

For mobile phone users, you can easily access It Works! Pay Portal using the It Works! Apple or Android apps, enjoy the mobile-friendly design on your smartphone or tablet's web browser, as well as access your prepaid card balance using Apple Passbook or Android Passwallet.

IT WORKS! PAY PORTAL FEATURES

- An intuitive website design to enhance your overall experience
- Self-service payee capabilities to suit your payout preferences
- A Transfer Center that consolidates management of all your accounts into a centralized, easy to use dashboard
- Transaction history interface to make finding transactions seamless

- Apple and Android mobile apps as well as integration with Apple Passbook and Android Passwallet
- Mobile-friendly design so you can easily access your account on your smart phone
- Branded e-mails and dashboard notifications to inform you of your latest account activity



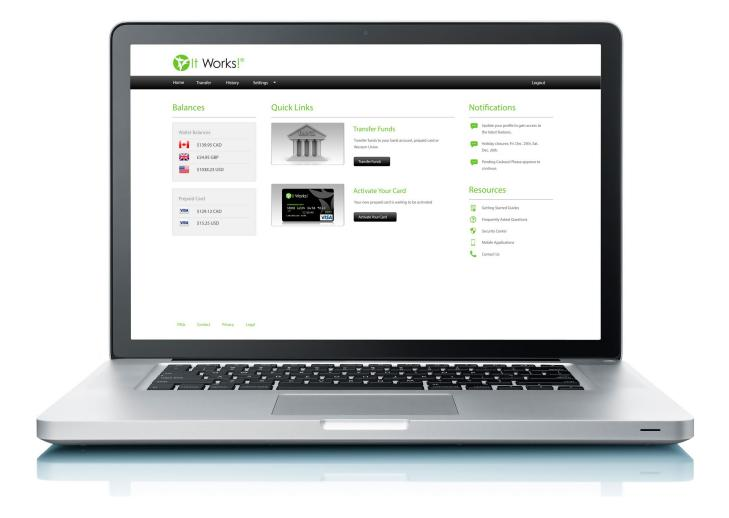
WEBSITE NAVIGATION

It's easy to find your way around It Works! Pay Portal and manage your commission payments from It Works!

The It Works! Pay Portal website interface is simple and easy to use, and is designed to improve your overall commission payments experience.

IT WORKS! PAY PORTAL WEBSITE

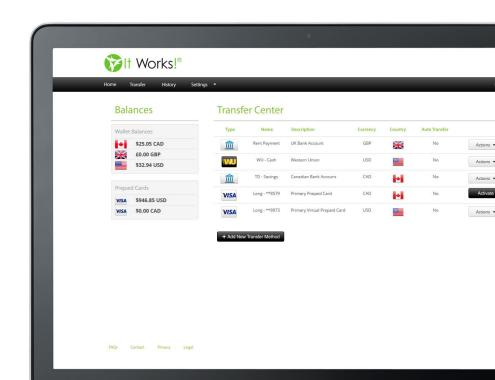
The It Works! Pay Portal website (www.myitworkspay.com) offers a highly intuitive experience to ensure that you can seamlessly receive and manage your payments. Take a look below to preview the design.



TRANSFER CENTER

The Transfer Center provides a consolidated view of every transfer method that has been setup in your account. You can add or modify your transfer methods as well as setup automatic transfers.

To access the Transfer Center, simply click on **Transfer** in the navigation menu after you have logged in to your It Works! Pay Portal account.



APPLE AND ANDROID APPS

It Works! Pay Portal mobile apps for Apple and Android devices provide you with a truly native mobile experience.

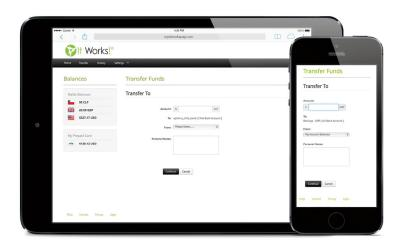
The It Works! Pay Portal mobile apps make it easier for you to view your account balance, load your card(s), and view your transaction history on-the-fly!



MOBILE FRIENDLY DESIGN

Mobile users have come to expect a more tailored and streamlined experience when it comes to viewing a website on a smartphone or tablet device.

It Works! Pay Portal's mobile-friendly website design provides a simplified payments experience on any device to ensure you can view, manage, or make payments on the go.



APPLE PASSBOOK & ANDROID PASSWALLET INTEGRATIONS

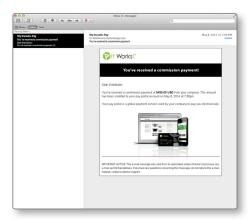
Apple Passbook and Android Passwallet applications allow you to conveniently access your It Works! Pay Portal prepaid card balance without needing to log into your It Works! Pay Portal mobile app or online account.





Note: Both Apple Passbook and Android Passwallet require the latest operating system for their respective devices.

BRANDED HTML EMAILS



Branded HTML e-mails provide you with visually appealing notifications that look great and are incredibly easy to read on any device.

NOTIFICATION CENTER



The Notification Center keeps you well-informed about any new account activity.

After you login to your account you will notice the Notification Center on the right-hand side of your dashboard.

FREQUENTLY ASKED QUESTIONS

How do I activate my account?

It Works! will automatically create your It Works! Pay Portal account on your behalf. Once your account as been created, a new activation e-mail will be sent containing instructions on how to activate your account.

How do I know when I've been paid?

When you receive a payment, it will automatically be credited to your It Works! Pay Portal account. Each time funds are credited to your It Works! Pay Portal account, you will receive a notification via e-mail or text messaging (SMS), if configured.

Can I transfer funds from It Works! Pay Portal to my bank account and It Works! prepaid card?

Yes. Depending on your program setup, It Works! Pay Portal allows you to transfer funds to your bank account and/or It Works! prepaid card.

Can I transfer funds automatically to my accounts?

Yes. The easiest way to manage your payments is to setup an "Auto Transfer" inside the It Works! Pay Portal. Once setup, each time you receive a payment your funds will automatically be transferred to your registered bank account, prepaid card or other available payment options. You can split the transfer among multiple accounts (ie. 60% of your to your prepaid card and 40% to your bank account).

Can I review my transaction history?

Yes. You can review all your transactions organized in chronological order and see the details of each transaction. Simply click any account balance to view your transactions, set filters to refine your search, or download and save your transactions.

* For additional details, review the FAQs link on www.myitworkspay.com. You can also check the "Resources" menu located on the right-hand side of the It Works! Pay Portal website, once logged in.